



15AM

Motor Protector/Thermal Cut-Out

KEY BENEFITS

Sensata Technologies Engineering knowledge base

Provides mounting flexibility

European supply

Competitive price

Local Engineering

Certifications

Agency	File number	Standard	Rating
ENEC	2014531.04	EN60730-2-9	13 (5) A 250Vac /
		Thermal Cut-Out	10.000 cycles
ENEC	2014531.04	EN60730-2-2	
UL / C-UL	E 15962	Thermal Motor Protector UL2111/CSA C22.2 No.77	

Specifications

Standard operating temperature range	from 65°C - 170°C
Tolerance on open temperature	± 5K
Maximum Ambient temperature	180°C
Maximum terminal temperature	185°C



As world market leader in appliance motor protection Sensata
Technologies builds the 15AM motor protector to meet almost any application in this field. The 15AM is designed to provide locked rotor and overload protection in a wide variety of motors for industrial and domestic appliances. The 15AM is a leader in the European AC motor protection market


Design & operating principles

In the 15AM design the nickel plated shell holds and protects the inner components against varnish penetration and mechanical forces. The heart of the device is the calibrated Klixon® bimetal disc, responding to current and temperature changes. It is supported by a slug and a contact welded on the disc. The fixed contact is placed on the opposite nickelzinc coated plated steel shell, separated by a coated gasket for insulating and sealing. The 15AM can be supplied as a basic device with leads and other integrated quick connectors or automated connection systems. Customized lead configurations are available on request. The 15AM can be fitted in the best possible mounting location in combination with the optimum assembly operation. As the 15AM is a metal device it may be necessary to insulate the device from other conductive parts. An insulating sleeve is available on request.

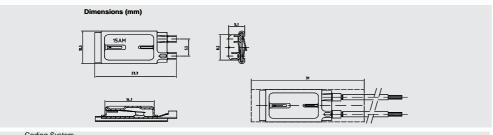
The operating principle of the 15AM is both simple and effective. A current flows through the resistive Klixon® bimetal disc. When a fault condition occurs, the increased current and shell temperature heats up the bimetal disc which snaps and opens the contacts. As the device cools down to a safe temperature, the contacts will automatically reset.

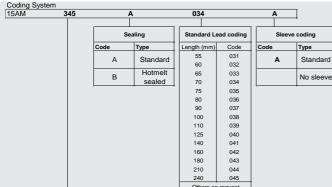
Applications

The 15AM operates as an incorporated thermal sensitive protector in electric motors for pumps, washing machines, dish washers, dryers, vacuum cleaners, fans, battery chargers and microwave ovens.







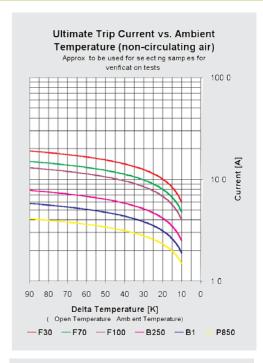


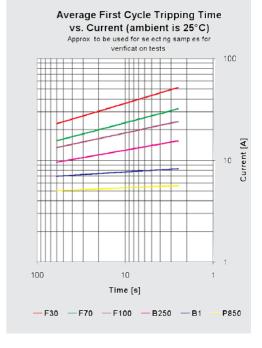
Standard opening temperature														
Specific resist		3	80	7	70	10	00	2	50	5	00	8	50	
Nom differer		20 K	45 K											
Opening	65°C	006		305		007		1008		009				
Temp*	70°C	011		310		012		1013		014				
	75°C	016		315		017		1018		019				
	80°C	021		320		022		1023		024				
	85°C	026		325		027		1028		029				
	90°C	036		335		037		1038		039				
	95°C	046		345		047		1048		049		050		
	100°C	056	061	355	360	057	062	1058	063	059	064	060	065	
	105°C	071	076	370	375	072	077	1073	078	074	079	075	080	
	110°C	086	091	385	390	087	092	1088	093	089	094	090	095	
	115°C		106		405		107		108		109		110	
	120°C		121		420		122		123		124		125	
	125°C		136		435		137		138		139		140	
	130°C		151		450		152		153		154		155	
	135°C		166		465		167		168		169		170	* Opening temperature tolerance ± 5K
	140°C		181		480		182		183		184		185	** Nominal differential equals nominal opening temp. minus
	145°C		196		495		197		198		199		200	nominal closing temp.
	150°C		211		510		212		213		214		215	Tolerance on closing temperature: 20K differential ± 10K
	155°C				520		222		223		224			45K differential ± 15K
	160°C				530		232		233		234			
	165°C				540		242		243		244			
	170°C				550		252		253		254			

Declarations to EN60730-2-9		Declarations to EN60730-2-2			
Purpose of the control	Thermal Cut-Out	Purpose of the control	Thermal Motorprotector		
Construction	Incorporated, non-electronic				
Degree of protection	IP00				
Terminals for ext. conductors	For internal conductors only				
Temperature limits of the					
switchhead	180°C				
PTI of insulation materials	PTI 175	PTI of insulation materials	PTI 175		
Method of mounting	Inserting, clamping, bracketing or the like	Method of mounting	Inserting, clamping, bracketing or the like		
Operating time	For continuous operation				
Type of action	Type 2C (T-open)	Type of action	Type 3C		
	Type 1C (T - close)				

Reset characteristic

Control pollution degree





TECHNICAL / SALES SUPPORT

Automatic

Degree 2

Automatic

Degree 2

Whole control

Declarations

Reset characteristic

Extent of sensing element

Control pollution degree

Holland Phone +31 546 879560 Fax +31 546 879204 Internet: www.sensata.com

Email: info-cpe@list.sensata.com



Important Notice: The products and services of Sensata Technologies and its subsidiaries described herein are sold subject to Sensata's standard terms and conditions of sale. Customers are advised to obtain the most current and complete information about Sensata products and services before placing orders. Sensata assumes no liability for applications assistance, customer's applications or product designs, software performance, or infringement of patents. The publication of information regarding any other company's products or services does not constitute Sensata's approval, warranty or endorsement thereof.